



Canadian Boxed Beef Prices

The data used in the Canadian Boxed Beef Report is provided by the Agriculture and Agri-Food Canada (AAFC). It is based on negotiated prices and volume of boxed beef cuts and on average industry cutting yields. Values reflect CDN dollars per pound.

Week ending: Friday, May 3, 2019








































Exchange Rate: 1.3463

	Canadian AAA			Canadian AA/A		
	This Week	Last Week	Last Year	This Week	Last Week	Last Year
CHUCK	\$ 2.2847	\$ 2.2748	\$ 2.1424	\$ 2.2408	\$ 2.2956	\$ 2.1424
RIB	\$ 5.0237	\$ 5.0756	\$ 4.3555	\$ 4.4932	\$ 4.4592	\$ 3.8983
LOIN	\$ 4.1563	\$ 4.1341	\$ 3.8136	\$ 3.8005	\$ 3.9523	\$ 3.5648
ROUND	\$ 2.2845	\$ 2.2908	\$ 2.0966	\$ 2.2679	\$ 2.2623	\$ 2.1197
BRISKET	\$ 2.4817	\$ 2.4321	\$ 2.1007	\$ 2.4817	\$ 2.4321	\$ 2.1007
SHORT PLATE	\$ 2.3118	\$ 2.3250	\$ 2.1313	\$ 2.3118	\$ 2.3250	\$ 2.1313
FLANK	\$ 1.4861	\$ 1.5215	\$ 1.4733	\$ 1.4861	\$ 1.5215	\$ 1.4733















	USDA Choice	Canadian AAA			USDA Select	Canadian AA		
	This Week (CDN\$)	This Week	Last Week	Last Year	This Week (CDN\$)	This Week	Last Week	Last Year
Carcass Cutout	\$ 3.1001	\$ 2.9797	\$ 2.9791	\$ 2.7145	\$ 2.9129	\$ 2.8269	\$ 2.8700	\$ 2.6146
Load Count Totals		211.39	196.72	249.44				

AAA Product







	C\$	C\$(Last Wk)	C\$(Last Yr)	US\$	In C\$	Cdn-US Diff\$	Cdn Loads
Quebec Spec	n/a	n/a	+++				
Semi-Boneless	+++	n/a	+++	\$ 2.2052	\$ 2.9689	\$ 0.3111	0.37
Short Cut shoulder clod	+++	+++	\$ 2.7539	\$ 2.3612	\$ 3.1789	\$ 0.1823	0.04
Clod Heart	n/a	n/a	n/a	\$ 2.4881	\$ 3.3497		
Clod Tender	n/a	+++	+++	\$ 4.8569	\$ 6.5388		
2 Piece Boneless Chuck	n/a	n/a	n/a				
Chuck Roll	+++	+++	+++	\$ 2.5494	\$ 3.4323	\$ 0.0633	4.78
Chuck Roll 0x0	n/a	n/a	+++				
Oven Ready Rib	+++	+++	+++				0.03
Bone-in Lipon Ribeye 17 up	n/a	n/a	+++	\$ 7.3932	\$ 9.9535		
Bone-in Lipon Ribeye 17 dn	+++	+++	+++	\$ 7.3932	\$ 9.9535	\$ -0.2435	3.72
Boneless Lipon Ribeye 14 up	+++	+++	+++	\$ 8.5092	\$ 11.4559	\$ 0.1041	0.22
Boneless Lipon Ribeye 14 dn	n/a	n/a	+++	\$ 8.2386	\$ 11.0916		
Back Ribs	n/a	+++	+++	\$ 1.3724	\$ 1.8477		
Short Loin 1x0	\$ 8.5356	\$ 7.7083	\$ 7.8320	\$ 6.4002	\$ 8.6166	\$ -0.0810	3.17
Striploin 0x1 13up	\$ 10.1657	\$ 9.5029	\$ 9.0156	\$ 8.1435	\$ 10.9636	\$ -0.7979	7.37
Striploin 0x1 13dn	n/a	n/a	\$ 9.0156	\$ 8.1435	\$ 10.9636		

Top Butt 13up	\$ 4.3741	\$ 4.5066	\$ 4.6326	\$ 3.5316		\$ 4.7546	\$ -0.3805	3.46
Top Butt 13dn	n/a	n/a	\$ 4.6326	\$ 3.5316		\$ 4.7546		
PSMO Tenderloin	\$ 12.9694	\$ 12.8717	\$ 11.7873	\$ 9.7168		\$ 13.0817	\$ -0.1123	4.00
Butt Tenderloin	\$ 12.8141	\$ 13.1029	\$ 11.6762	\$ 9.6731		\$ 13.0229	\$ -0.2088	0.55
Boneless Round	n/a	n/a	n/a	\$ 2.1957		\$ 2.9561		
Inside Round 1"	n/a	n/a	n/a	\$ 2.0941		\$ 2.8193		
Inside Round	\$ 3.0271	\$ 3.0267	\$ 2.8985	\$ 2.1626		\$ 2.9115	\$ 0.1156	9.45
Outside Flat	\$ 2.8918	\$ 2.9706	\$ 2.6590	\$ 2.0593		\$ 2.7724	\$ 0.1194	6.16
Eye of round	\$ 3.3762	\$ 3.4706	\$ 3.0532	\$ 2.1985		\$ 2.9598	\$ 0.4164	5.03
Peeled Knuckle	+++	+++	+++	\$ 2.3104		\$ 3.1105	\$ 0.0595	6.91
Gooseneck	n/a	n/a	n/a	\$ 1.9870		\$ 2.6751		
AA Product								
	<u>C\$</u>	<u>C\$(Last Wk)</u>	<u>C\$(Last Yr)</u>	<u>US\$</u>		<u>In C\$</u>	<u>Cdn-US Diff\$</u>	<u>Cdn Loads</u>
Quebec Spec	n/a	n/a	+++					
Semi-Boneless	n/a	n/a	+++	\$ 2.2121		\$ 2.9782		
Short Cut shoulder clod	+++	+++	\$ 2.7539	\$ 2.3607		\$ 3.1782	\$ 0.0563	0.79
Clod Heart	n/a	n/a	n/a					
Clod Tender	+++	+++	+++	\$ 4.5515		\$ 6.1277	\$ -0.7177	0.16
2 Piece Boneless Chuck	n/a	n/a	n/a					
Chuck Roll	+++	+++	+++	\$ 2.4798		\$ 3.3386	\$ -0.0446	0.38
Chuck Roll 0x0	n/a	n/a	+++					
Oven Ready Rib	n/a	n/a	n/a					
Bone-in Lipon Ribeye 17 up	+++	+++	+++	\$ 6.6601		\$ 8.9665	\$ -0.4963	3.89
Bone-in Lipon Ribeye 17 dn	+++	+++	+++	\$ 6.6601		\$ 8.9665	\$ -0.7109	4.10
Boneless Lipon Ribeye 14 up	+++	+++	+++	\$ 7.7675		\$ 10.4574	\$ -0.8798	0.75
Boneless Lipon Ribeye 14 dn	n/a	n/a	+++	\$ 7.4601		\$ 10.0435		
Back Ribs	+++	+++	+++	\$ 1.3724		\$ 1.8477	\$ 1.7690	0.01
Short Loin 1x0	\$ 7.3288	\$ 7.3708	\$ 7.1087	\$ 5.1393		\$ 6.9190	\$ 0.4098	7.76
Striploin 0x1 13up	\$ 7.3532	\$ 7.9052	\$ 7.0738	\$ 5.6344		\$ 7.5856	\$ -0.2324	4.96
Striploin 0x1 13dn	n/a	n/a	\$ 7.0738	\$ 5.6344		\$ 7.5856		
Top Butt 13up	\$ 4.4455	\$ 4.4308	\$ 4.3833	\$ 3.3109		\$ 4.4575	\$ -0.0120	7.19
Top Butt 13dn	n/a	n/a	\$ 4.3833	\$ 3.3109		\$ 4.4575		
PSMO Tenderloin	\$ 12.5152	\$ 12.8839	\$ 11.9369	\$ 9.2328		\$ 12.4301	\$ 0.0851	1.81
Butt Tenderloin	\$ 12.4757	\$ 12.6247	\$ 12.0176	\$ 9.2681		\$ 12.4776	\$ -0.0019	1.12
Boneless Round	n/a	n/a	n/a	\$ 2.2243		\$ 2.9946		
Inside Round 1"	n/a	n/a	n/a	\$ 2.0886		\$ 2.8119		
Inside Round	\$ 2.9512	\$ 3.0464	\$ 3.0298	\$ 2.1429		\$ 2.8850	\$ 0.0662	18.52
Outside Flat	\$ 2.8666	\$ 2.8633	\$ 2.6744	\$ 2.0302		\$ 2.7333	\$ 0.1333	6.94
Eye of round	\$ 3.3096	\$ 3.3741	\$ 3.0802	\$ 2.1972		\$ 2.9581	\$ 0.3515	1.99
Peeled Knuckle	+++	+++	+++	\$ 2.1911		\$ 2.9499	\$ 0.3201	2.10
Gooseneck	+++	n/a	n/a	\$ 1.9617		\$ 2.6410	\$ -0.2044	0.01







Thin Meats (AAA/AA)

	<u>C\$</u>	<u>C\$(Last Wk)</u>	<u>C\$(Last Yr)</u>	<u>US\$</u>		<u>In C\$</u>	<u>Cdn-US Diff\$</u>	<u>Cdn Loads</u>
Chuck Tender	\$ 3.0050	\$ 3.1169	\$ 2.7814	\$ 2.1606		\$ 2.9088	\$ 0.0962	3.50
Briskets 120	\$ 3.5877	\$ 3.5013	\$ 3.0051	\$ 2.7258		\$ 3.6697	\$ -0.0820	3.03
Bone-in Chuck Shortrib	\$ 4.6359	\$ 4.5682	\$ 4.0597	\$ 3.1939		\$ 4.2999	\$ 0.3360	2.59
Flat Iron	\$ 4.7848	\$ 4.7863	\$ 4.5517					0.40
Blademeat	\$ 4.0568	\$ 4.0980	\$ 3.5053	\$ 2.8952		\$ 3.8978	\$ 0.1590	6.40
Bone-in Shortrib	+++	+++	\$ 4.3392	\$ 5.0325		\$ 6.7753	\$ -0.0539	0.65
Outside Skirt	+++	+++	+++	\$ 7.5823		\$ 10.2081	\$ -0.5581	0.01
Inside Skirt	+++	+++	+++	\$ 4.5697		\$ 6.1522	\$ 0.2978	0.01
Flapmeat	+++	+++	+++	\$ 5.7055		\$ 7.6813	\$ 0.1869	0.44
Ball Tips	+++	+++	+++	\$ 2.3432		\$ 3.1547	\$ -0.0001	0.01
Tri Tips	+++	+++	+++	\$ 5.0714		\$ 6.8276	\$ -0.0002	0.03
Flank Steak	\$ 6.4100	\$ 6.5305	\$ 6.5057	\$ 5.0477		\$ 6.7957	\$ -0.3857	1.62
Pectoral Muscle	\$ 3.8610	+++	\$ 3.4192	\$ 3.0313		\$ 4.0810	\$ -0.2200	2.53
Lointails	n/a	+++	+++					

Trim (AAA & AA) (Fed)

	<u>C\$</u>	<u>C\$(Last Wk)</u>	<u>C\$(Last Yr)</u>	<u>US\$</u>		<u>In C\$</u>	<u>Cdn-US Diff\$</u>	<u>Cdn Loads</u>
Fresh 50% Lean Trimmings	\$ 1.1441	\$ 1.2143	\$ 1.0572	\$ 0.8649		\$ 1.1644	\$ -0.0203	28.03
Fresh 65% Lean Trimmings	\$ 1.8565	\$ 1.7941	\$ 1.8086	\$ 1.1608		\$ 1.5628	\$ 0.2937	14.41
Fresh 75% Lean Trimmings	+++	+++	+++	\$ 1.6784		\$ 2.2596	\$ 0.0415	0.01
Fresh 81% Lean Trimmings	+++	+++	+++	\$ 1.8426		\$ 2.4807	\$ 0.1007	1.70
Fresh 85% Lean Trimmings	\$ 2.7456	\$ 2.7265	\$ 2.5495	\$ 1.9946		\$ 2.6853	\$ 0.0603	12.49
Shankmeat	\$ 2.7456	\$ 2.7265	\$ 2.5495					0.01

Ground Beef

	<u>C\$</u>	<u>C\$(Last Wk)</u>	<u>C\$(Last Yr)</u>	<u>US\$</u>		<u>In C\$</u>	<u>Cdn-US Diff\$</u>	<u>Cdn Loads</u>
Extra Lean Ground Beef	+++	+++	+++					8.81
Lean Ground Beef	+++	+++	+++					0.10
Medium Ground Beef	+++	+++	n/a					3.66
Regular Ground Beef	+++	+++	+++					3.21
Ground Chuck	+++	+++	+++	\$ 2.0475		\$ 2.7565	\$ 0.0000	0.01
Ground Sirloin	+++	+++	+++	\$ 3.0100		\$ 4.0524	\$ -0.0002	0.01

+++ This is suppressed data that is used in the primal and cutout calculation.

Canfax tries to provide quality information, but we make no claims, promises, or guarantees about the accuracy, completeness or adequacy of the information. Canfax does not guarantee, and accepts no legal liability arising from or connected to, the accuracy, reliability or completeness of any material contained in our publications.